
# FURNITURE GUIDE FOR A PERFECT New Home



BY THOMAS - THE
UNIVERSITY OF CANBERRA

## **Abstract**

Furniture plays a vital role in transforming a new house in Canberra into a comfortable and functional home. It reflects personal style, enhances aesthetic appeal, and contributes to overall comfort. From essential pieces like beds and sofas to decorative items like shelves and tables, furniture helps create a welcoming atmosphere. Quality furniture also ensures durability, making it a long-term investment. In Canberra's climate, choosing versatile and sturdy furniture suited to seasonal changes is crucial. Thoughtful furniture selection maximizes space, supports daily routines, and fosters a cozy environment, turning your new home into a perfect haven for relaxation and productivity.

## 1. Introduction

Furnishing a new home in Canberra is an exciting journey that blends practicality with creativity. A well-thought-out furniture guide ensures every room is functional, stylish, and tailored to your lifestyle. From selecting the right size and design to choosing durable materials suited to Canberra's climate, each piece plays a crucial role in shaping your home's ambiance. This guide will help you prioritize essential items, explore versatile furniture options, and create a cohesive design that reflects your personal taste. Whether it's for comfort, aesthetics, or efficient space utilization, the right furniture choices can transform your house in Canberra into a welcoming and perfectly balanced home.

# 2. Standard Sizes for Various Types of Furniture

Most furniture manufacturers produce items with standard furniture dimensions. Understanding some standard measurements before buying furniture makes planning and arranging pieces easier. Although these measurements are standard, always check the specific dimensions of an item you purchase to ensure it fits your needs.

#### **Living Room Couch and Furniture Dimensions**

Although one couch may look very different from another sofa because of style, color, or upholstery fabric, most sofas share similar measurements. Other living room pieces, such as coffee tables and end tables, are similarly sized. When you know roughly how big a piece is, you can plan how many pieces will fit and where they go so the room flows efficiently. Here are the standard table and couch dimensions, plus a few other items that you may want in your living space:

- Three-seat sofa: 38 inches deep by 90 inches wide
- Loveseat: 38 inches deep by 60 inches wide
- Armchair: 35 inches deep by 35 inches wide
- Coffee Table: 48 inches long by 30 inches wide
- Square end table: 24 inches long by 24 inches wide
- Rectangular end table: 28 inches long by 25 inches wide
- Four-shelf bookcase: 54 inches tall by 45 inches wide



#### **Dining Room Furniture Measurements**

Dining room tables and chairs are also usually made according to standard measurements. These have many variations for different kinds of dining tables. Chairs will vary slightly in size as well. The measurements below are what you can expect to find on average:

- Dining table with one leaf: 72 inches long by 36 inches wide
- Round dining table for four people: From a 36-inch diameter to a 44-inch diameter
- Rectangular dining table: 48 inches long (four people); 60 inches (six people); 78 inches (eight people); each 36 inches wide
- Side chair: 18 inches deep by 18 inches wide
- Armchair: 18 inches deep by 22 inches wide

#### **Bedroom Furniture Measurements**

Bedroom furniture usually includes a bed, one nightstand (or two), and a chest of drawers. Bed measurements are more standardized than any other furniture piece because beds need a standard-size mattress and bedding.

Nightstands and chests can vary, and there are several types of chests. The numbers below are for a basic, small chest:

- Twin-size bed: 39 inches wide by 80 inches long
- Double or full-size bed: 54 inches wide by 80 inches long

- Queen-size bed: 60 inches wide by 80 inches long
- Eastern king-size bed: 76 inches wide by 80 inches long
- California king-size bed: 72 inches wide by 84 inches long
- Chest of drawers: 30 inches wide by 18 inches deep
- Nightstand: 18 inches wide by 18 inches deep

#### **Home Office Furniture**

Home offices are often tucked into various places in the home, so their sizes and layouts greatly vary, sometimes making it a challenge to find furniture that fits the space. Home office desks were traditionally larger, but you can pick from smaller desks and chairs today. The dimensions will vary from manufacturer to manufacturer because there is an emphasis on office furniture that fits the user's body size and needs:

- Traditional office desk: 48 inches wide by 30 inches deep by 30 inches tall
- Desk chairs: 20 to 22 inches wide by 36 inches tall
- Computer chairs: 18 inches wide by 36 inches tall

#### **Patio Furniture**

Patio furniture comes in all shapes and sizes. However, as outdoor rooms have evolved and become more sophisticated, so have patio furniture sizes, shapes, and styles. Choosing patio furniture, such as seating and dining sets, is similar to selecting living and dining room furniture.

Rectangle dining table: 40 to 102 inches long by 42 inches wide by 28 to 30 inches average height of any size and shape table

- Square dining table: 30 to 64 inches square
- Round dining table: 24 to 60 inches in diameter
- Counter height table: 34 to 36 inches tall, any size and shape table
- Counter height chair/stool: 24 to 26 inches tall floor to top of seat
- Bar height table: 40 to 42 inches tall, any size and shape table
- Bar height stool: 28 to 30 inches tall floor to top of seat
- Chaise lounge chair: 78 inches long by 20.5 inches wide
- Coffee and end table: 15 to 19 inches tall, any size and shape of table
- Firepit table: 20 to 25 inches tall, any size and shape of table

#### **Kitchen Furniture and Appliances**

Kitchens consist mostly of cabinetry, ranges, refrigerators, dishwashers, and table sets if there's room. Standard cabinetry is sized to accommodate appliances to streamline the space. Kitchen islands, however, come in various sizes depending on their built-in amenities, and many are customized. Here are some sizes of basic kitchen furniture and appliances.

- Square breakfast table for four people: 36 inches by 36 inches
- Dishwasher: 24 inches wide by 24 inches deep by 35 inches tall
- Side-by-side refrigerator (standard, not counter-depth): 30 to 36 inches wide by 29 to 35 inches deep by 67 to 70 inches tall
- Freestanding range: 30 inches wide by 36 inches tall
- Base cabinet: 36 inches wide by 24 to 26 inches deep by 35 to 36 inches tall

# 3. When Is the Best Time to Buy Furniture?



Thinking of sprucing up your pad? Make sure to get the best deals on furniture by shopping at the right time.

Sure, the people in a house are what make it a home, but the items that fill it can tell us a lot about their personalities. If you find yourself looking around your own digs and craving a refresh, perhaps a new piece of furniture is just what you need to spruce things up. But if you're concerned about your budget or you're just a smart shopper, it's essential to know the best time to buy furniture.

#### When is the best time of year to buy furniture?

The good news is that there's more than one time of the year that's considered the best time to buy furniture. As you may have guessed, you'll find some of the best deals around major holidays and holiday weekends—but only certain ones

Elena Fraioli, a senior merchant manager with Skimlinks, a popular content monetization platform, suggests looking for furniture deals during what's known as the Cyber Five, aka the sales you'll find on the five days between Thanksgiving and Cyber Monday. "That's definitely when we see a surge in the home category, specifically sofas," she says. "January is also a big furniture month, because there's this theme of 'New Year, New Me,' and that bleeds into people refreshing their home as well." Plus,

new furniture styles tend to be released in February, so retailers are looking to clear out their old inventory in January.

#### When is the best time to buy office furniture?

Now that many companies have either gone hybrid or fully remote, you'll probably want a proper home office, if you don't already have one. And if you do have one, it might be time to kick it up a notch (and not just because your coworkers are getting a good look at it on Zoom). Getting a good price on office furnishings is similar to looking at the best time to buy other indoor furniture.

With that being said, you should also check out private sales, like Amazon Prime Day and Wayfair's Way Days. On Way Days, which take place at the end of April, you'll find discounts up to 80% off. Prime Day, traditionally held in July, offers similar price cuts. You also might be able to find some deals around various holidays, but Labor Day likely won't be one of them—that goes for all indoor furniture.

#### When is the best time to buy patio furniture?

The best time to buy patio furniture is actually quite a bit different than the best time to buy indoor furniture. Because patio furniture is a seasonal item for most of the country, it's generally marked down at the end of the summer. Beginning in August, these outdoor items will start to get discounted, with sales getting steeper as the month goes on. By Labor Day, you should see the lowest prices of the season on outdoor pieces. But be careful: If you wait too long, those pieces might sell out!

#### When is the worst time to buy furniture?

According to Fraioli, while you may see some smaller deals on furniture scattered throughout the year, the Cyber Five is really when the deepest discounts happen. As for the worst time to buy furniture, that's likely right after those sales end and prices shoot back up to their original list prices. Stores also typically introduce their new indoor-furniture styles in February and August, so prices are likely to be at their highest then.

#### Can you negotiate furniture prices?

The short answer: it depends. If the item is a floor sample or an open-box item, the retailer is likely to have a little more flexibility when it comes to negotiation. And, of course, if you're using a site like Facebook Marketplace, there is often room to negotiate. But if you aren't dealing with a secondhand retailer or a yard-sale situation, negotiating can be difficult. Additionally, you'll need to be in person to even broach the subject, which means there's no way for a back-and-forth exchange with, say, Amazon. If you're wondering, here is how to negotiate like a pro in any situation.

#### **Furniture-buying tips**

With the best time to buy furniture fresh in your mind, here's how to make shopping for these items even easier—on you and your wallet.

#### Look for thematic bundles

Some retailers focused on the home space are creating bundles that include all the bells and whistles you might want to have with your big furniture purchase. For example, if you're purchasing office furniture, look for a bundle that includes some of the accessories you might need as well, such as an ergonomic chair, lamp and filing cabinet.



#### Buy Now, Pay Later can be a helpful payment option

"If you're hosting a party and realize you need certain pieces of furniture right away, a lot of retailers offer a Buy Now, Pay Later option," says Lex Bombino, a merchant account manager with Skimlinks. "That way, you can make those purchases, but you don't have to spend a lot at that very moment and can make incremental payments." One word of warning: Always read the fine print about interest rates and penalties if you don't pay by a certain date.

#### Give direct-to-consumer brands a try

Direct-to-consumer (DTC) brands, like Castlery, don't have brick-and-mortar stores, and their merchandise isn't sold on any sites other than their own. This is beneficial because you're cutting out the middle man (the third-party retailer) and instead dealing with the manufacturer directly, which can help you get a high-quality piece at a great price. Follow DTC brands on social media or sign up for their newsletters to stay up-to-date on their sales and any new markdowns. Martinez says she personally owns a few Castlery items and loves them. She also loves that they will send out free swatches so you can look at and feel the fabric before ordering.

#### Look for open-box or floor-sample deals

If you're shopping on a site like Wayfair, sometimes you will see mention of an "open-box price" on a particular item. This typically means that product was returned by a customer so the box was opened (hence, the name), and retailers will subsequently mark down that piece. There isn't anything inherently wrong with the product; it just wasn't what the original customer needed. Floor samples, on the other hand, are those pieces of furniture on display in a store or showroom that are rotated out at the end of the season and placed on sale because they, too, are from an open box. They may be slightly more worn, though, since customers may be trying them out. That said, floor samples are another excellent way to get a good price.


#### Get rid of your current furniture

List old furniture in a Buy Nothing group if you simply want someone to pick it up and take it away. Or you can try Facebook Marketplace or other places to sell your unwanted stuff. You can also donate furniture to organizations like Habitat for Humanity or even recycle it. You may not believe it, but it really is possible to recycle almost anything.

#### Coordinate the delivery of heavy furniture

When you know you have a heavy piece of furniture about to be delivered, contact the retailer or their delivery service to find out what they will and won't do. For example, if they won't carry an item up stairs or bring it inside, you should definitely know this in advance. In that case, you'll want to call on strong friends, borrow or purchase a dolly, or hire a professional mover to get that piece of furniture into your home.

# 4. Classic Furniture Pieces That Will Never Go Out of Style



Some things just never go out of style. From canopy beds with royal beginnings to Chesterfield sofas which perpetually stand as a symbol of luxury and sophistication, these eight furniture pieces have and will continue to hold a piece of history when it comes to a home's design. Take a look at our prevailing list below, and know that you'll outlast the trends if you incorporate these fundamental pieces into your decor.

#### 1) Chesterfield Sofa

It's hard to miss a Chesterfield when you see one. With its buttoning, low back and high arm design, this classic sofa can be found everywhere from stately homes to luxury hotel lobbies. The term Chesterfield came to fruition in the 1800s, but its story could stretch back one hundred years earlier. It is often said to be named after Lord Philip Stanhope, the fourth Earl of Chesterfield, who wanted a piece of furniture that men could sit on without creasing their suits — an origin story that closely aligns with the sofa's association with high-class and fashionability

#### 2) Wingback Chairs

Wingback Chairs, also known as "wing" chairs, were originally created more for function than for style. The original designs were made to be positioned next to the fireplace, where the wings would envelop the heat from the fire around you and prevent drafts. Today, wing chairs persist for more stylistic reasons, with the designs of the wings diverging from the standard forms and ranging in shape and size.

#### 3) Windsor Chair

The Windsor Chair is another piece of furniture with English origins, yet this classic wooden chair has been a staple in home design for centuries in Canberra as well. A curved frame and the chair's slim spindles are its most recognizable features. The Windsor design has been perfected, both in its silhouette and frame for comfort, and today you can find an array of interpretations.

#### 4) Leather Club Chair

Made in France, the club chair was first known as the fauteuil confortable, or comfortable armchair. Early designs were typically covered in leather, and the name most likely references gentlemen's clubs where men could enjoy a cigar and a drink, and relax into the comfortable design. While club chairs are commonly seen in a variety of upholstery and fabrics nowadays, the leather club chair will always be a tried and true staple of luxury and sophistication.

#### 5) Canopy Beds

With four posters and a frame across the top, canopy beds can have an imposing effect on a bedroom, immediately drawing the eye. Even by just looking at them, one can tell that a canopy bed is the "bed for kings." While in history, canopy beds quite literally included a canopy of ornate drapes and fabrics to enclose the bed, modern renditions of the design include bare frames. Even still, whether traditional or contemporary, canopy beds are luxurious and romantic — and for those reasons will never go out of style.

#### 6) Louis XVI Chairs

Emerging out of the reign of Louis XVI in France in the late 1700s, Louis XVI furniture is marked by neoclassicism and extreme elegance. The style was perpetuated and made famous by his, wife Marie Antoinette. One of the most popular pieces to come from the style are the chairs, marked by simplicity and refinement. These chairs transcend contemporary design culture and still stand as a symbol of opulence in parlors, foyers or formal rooms. Also, let's face it: odes to royalty, especially in art and design, will never go out of style.

#### 7) Upholstered Headboards

Headboards have been around since the Egyptians, where they were elaborate and adorned with gold and decoration, and then the Romans and Greeks followed suit with headboard designs for more practical reasons. But it wasn't until the 18th century when the headboard adopted a comfortable approach by Victorians who began using padded versions. Upholstered headboards continue to be used for both stylish and practical reasons; a comfortable way to sit up and relax in bed, and a design touch that can bring a lot of impact into a room.

#### 8) Barcelona Chairs

Significantly more contemporary than the other furniture on this list, the Barcelona Chair was designed in the 1920s, but redesigned with stainless steel in 1950. Influenced by Roman folding chairs, the sleek

piece stands as a symbol of modernity. It's safe to ascertain that this chair promises to withstand the trajectory of modern design, with its sheer simplicity and impeccable details, as it shares fundamental principles of the modern-contemporary design movements.

# 5. Expert Tips to Help You Arrange Furniture in Every Room



Arranging furniture can be a daunting design decision, but the layout is crucial to a room's comfort and function. These common scenarios will teach you the basics of furniture arranging so you can maximize every space.

No matter if your rooms are big or small, having the right furniture arrangement will make them more enjoyable. Check out our layout examples, plus tricks for living rooms, family rooms, bedrooms, and dining rooms. Knowing how to arrange furniture can help you navigate how a room will be used.

#### **Furniture Arrangement with a Focal Point**

If you're not sure how to arrange furniture in a living room, orient seating so it takes advantage of whatever view your room has to offer, whether that's a TV or a bank of windows. To create your own focal point, hang a large piece of art on a wall or create a vignette of favorite objects on a console or bookshelf. If you can't decide between arranging the furniture around the fireplace or the TV, choose both and mount the TV above the fireplace.

#### Family Room Furniture Arrangements with Storage

Family rooms are often storage hubs, so a good furniture arrangement makes room for cabinets, drop zones, and drawers. Consider freestanding pieces in a smaller room and wall-to-wall built-ins in a larger room. Make sure to include some storage near the TV for media items.

#### **Symmetrical Living Room Furniture Arrangement**

When arranging living room furniture, be sure to leave room for traffic and an entry drop spot. For a symmetrical layout, position key seating pieces near the fireplace and arrange them facing each other. Use end tables as landing spaces on both ends of the sofa. Pair chairs to balance the visual weight of the sofa and to maximize seating. The living room furniture arrangement provides plenty of space for visiting guests but still feels cozy when it's only you and your family.

#### **Floating Furniture Arrangement**

If you have no free walls and a centered fireplace, float seating in the center of a room. Face chairs and the sofa toward each other to encourage conversation. Anchor the furniture grouping with a rug and a large coffee table. Frame the space with additional seating and cabinets for storage, positioned around the perimeter of the room. Arranging furniture around a fireplace, especially in the winter, makes your living room feel inviting and cozy.

#### **Living Room Furniture Arrangement for Conversation**

A furniture arrangement that encourages conversation is ideal for rooms where you frequently entertain or relax with friends and family. For face-to-face chats, place seating no more than 8 feet apart. In a large living room, use furniture to create comfortable islands. Face two sofas in the center of a room, and place a group of chairs and side tables at one end to create a separate conversation area. Throw pillows and blankets invite guests to get comfortable.

#### **Furniture Arrangements for Small Living Rooms**

Arranging any furniture is challenging, but it can be even harder to learn how to arrange living room furniture in a small space. Whether your living room is boxy or long and narrow, these small-space furniture arranging tricks work especially well in tight quarters. Watch and see how you can create a practical and comfortable small living room furniture arrangement.

#### **Dimensions for Living Room Furniture Arrangements**

One of the secrets to learning how to arrange furniture is making sure you leave enough space between pieces. Allow 30 inches between furniture that you need to be able to walk around, and maintain 14 to 18 inches between a coffee table and sofa so drinks are within reaching distance. This rule still applies when planning a large living room furniture arrangement, because if a piece of furniture is too far away, it might look like it's floating in the room without purpose.

#### **Furniture Arranging Ideas for Accent Tables**

The key to a good furniture arrangement is in details like side tables and coffee tables. Consider your room size and furniture arrangement when choosing the right coffee table. Use round pedestal tables as side tables between chairs and sofas. The curves of round tables make them easier to navigate around. When space is tight, use nesting tables for flexible use when needed.

#### **How to Arrange Living Room Furniture Around Lighting**

A key factor in the overall mood of your room, lighting plays a big part when planning how to arrange living room furniture. Windows let in ample natural light, while chandeliers, sconces, and lamps keep the room bright at night. Arrange living room furniture near light sources to allow ample brightness for reading, conversation, and more. Improve lighting by installing in-floor electrical outlets to service floating furniture arrangements.

#### **Furniture Arranging Ideas for Irregular Rooms**

In an irregular room with one wide traffic lane, consider using the perimeter of the room for a computer desk and storage console. Choose chairs with casters so they're easy to move. Float the furniture to focus on the fireplace and the television. Ensure that the living room furniture is arranged near both the corner fireplace and television.

#### **TV Room Furniture Arrangements**

When deciding how to arrange living room furniture with a TV, prioritize comfort and accessibility. Place the television so the screen faces away from the sunlight. The viewing distance for a standard TV is 8 to 12 feet, and the best viewing angle is not more than 30 degrees. For traffic flow, create paths that flow behind viewers and not between them and the screen.

#### **Bedroom Furniture Arranging Tips**

When planning a furniture arrangement for the bedroom, consider the size of your bed. Allow at least 2 feet on either side to allow for space to make the bed. Avoid placing the bed within 3 feet of the door; otherwise, the bed becomes a roadblock.

#### **Furniture Arranging Ideas for Beds**

It's possible to use a larger bed when arranging a small bedroom if you don't need a lot of storage furniture. Beyond the bed's placement, you should also consider the visual weight of your headboard. If the bed is slightly large for the room, opt for a visually lighter headboard, such as one that features metal scrollwork. A solid headboard consumes more visual space, and taller, heavier headboards work best in bigger bedrooms or bedrooms with tall ceilings.

# 6. How To Clean Mold Off A Leather Couch



Leather is one of those luxurious materials that can add elegance and style to any home. That is why it has become a popular choice for homeowners looking for furniture. However, it is worth noting that this luxurious material can be sensitive to mould and mildew growth if you do not maintain it properly. If you are dealing with this problem, it is important to understand what mould is before cleaning it off. Mould is a type of fungus that can grow in moist and humid environments.

It appears on the leather as grey, fuzzy white, or green spots and can also lead to discolouration, unpleasant odours, and staining. This is why you must rely on end of lease cleaning Canberra professionals who use proven methods to clean the mould. However, if you choose to do it on your own, here is how to clean the mould off a leather couch effectively. Use this approach to maintain a tidy and clean couch at all times.

#### **Collect the Essential Supplies**

To ensure the best results, you will need to use the right supplies. It will give you an edge while removing mould and mildew from your house. According to the experts who do the best end of lease cleaning Canberra, here are the ones you will need to get the job done swiftly.

- High-quality vacuum cleaner
- Soft-bristled brush
- Mild detergent
- Saddle soap
- Rubbing alcohol
- Leather conditioner
- Cotton swabs
- Sponges
- Clean cloths

#### **Take the Leather Couch Outside**

It is ideal to at least do the initial cleaning work outside, as that will ensure you are not spreading the spores throughout your entire home. You will also need to try your best not to trail them back when it is time to return indoors. Also, if you stay in a humid environment where there is a lot of moisture in the air, moving the furniture outside is the best option. This is because moisture is known to create mould, while the sun can kill it.

However, it is worth noting that leaving the furniture in the sun for too long may make it fade. It is also vital to begin the process in a ventilated area. A lot of people are quite allergic to mould and mildew. If that is the case with you, wear gloves and a face mask and take appropriate medication before going ahead with the cleaning work. Keep all the doors and windows open to ensure ventilation and dry everything quickly to remove moisture from the environment.


#### **Handle the Spores**

After setting up a little station, it is time to kill the spores on the leather's surface. Firstly, prepare a solution of equal parts rubbing alcohol and cool water. Utilise a clean, soft cloth soaked in the solution and wipe down the leather couch. Make use of a cotton swab to reach the hard-to-reach spots. Next, dip a clean cloth in plain and clean water and wipe down the leather. This will help remove any solution residue after it has completed its work. Allow the furniture to dry appropriately. According to the budget end of lease cleaners Canberra, this is the best way to kill the spores. It will reduce the risk of catching allergies and respiratory infection and maintain a hygienic home.

#### **Use Saddle Soap**

It is now time to properly clean your beloved leather couch and get it looking as great as possible. Basically, you will have to mix a tiny amount of mild detergent or saddle soap in a clean spray bottle.

Spray it directly to the mouldy surface without missing any spots.



After spraying the spot, use a clean and dry towel to wipe it. This will help eliminate any mildew spores.

Carefully wipe the area again using a clean cloth, eliminating the possible spore remnants that might cause damage to the leather couch.

#### **Apply White Vinegar**

Vinegar is considered a great ingredient to use for homeowners who have genuine leather furniture. Due to its acidic base, using it is perfect for getting rid of mould and mildew. Simply pour a tiny amount of this acidic ingredient into a clean spray bottle. Spray it directly onto the affected area in your leather couch. After applying nicely, use a clean cloth to wipe off the mould or mildew remnant. It is vital to make sure that the cloth is always clean, as that will prevent the mould from spreading. Professionals who do cheap end of lease cleaning Canberra recommend utilising an alternate cloth. Additionally, keep repeating this step till the mould has disappeared.

#### **Focus on Prevention**

Because mould or mildew are likely to form in a damp and humid space, it is vital to keep your leather couch in a spot that is dry. Better yet, keep the area where your beloved furniture is as dry as possible. In this situation, make sure that the area gets a sufficient amount of direct sunlight, eliminating moisture. If, for some reason, that is not a possibility, invest in a quality dehumidifier

Finally, guarantee that the space is entirely mould-free once you have cleaned your couch. Utilise rubbing alcohol to clean the couch's space and confirm all the spores are gone. This will help prevent mould growth on your beloved furniture. After completing the cleaning work and ensuring the leather is dry, condition it using an appropriate leather conditioner. It will be ready for your family without causing any respiratory troubles and health issues that can be troubling. Also, focus on prevention to ensure the mould does not reappear.

Keeping your leather couch mould-free and clean is not complicated if you use a tried and tested approach. Maintenance will always hold the key. But if you fail to maintain it, utilise the tips mentioned in this article to clean the mould off your leather couch.

### 7. Conclusion

In conclusion, selecting the right furniture is essential for creating a perfect home in Canberra. Thoughtfully chosen pieces not only enhance functionality but also reflect your personal style, making your space inviting and comfortable. By prioritizing quality, durability, and suitability for Canberra's unique climate, you can ensure your furniture remains a valuable investment. Whether you focus on maximizing space, adding aesthetic appeal, or increasing comfort, the right choices will transform your house into a true home. With careful planning and attention to detail, you can create a harmonious and welcoming environment that suits your lifestyle and stands the test of time.

# 8. References

By Abe Abbas (11/10/24) | Standard Sizes for Various Types of Furniture | thespruce. Retrieved 22th Jan 2024, from

https://www.thespruce.com/standard-furniture-measurements-1391374

By Kelly Bryant (Oct. 03, 2024) | When Is the Best Time to Buy Furniture? | rd. Retrieved 22th Jan 2024, from

https://www.rd.com/article/best-time-to-buy-furniture/

By Chairish (Jan 10, 2019) | Classic Furniture Pieces That Will Never Go Out of Style | forbes. Retrieved 22th Jan 2024, from

https://www.forbes.com/sites/deringhall/2019/01/10/classic-furniture-pieces-that-will-never-go-out-of-style/

By Jessica Bennett (December 20, 2024) | Expert Tips to Help You Arrange Furniture in Every Room | bhg. Retrieved 22th Jan 2024, from

https://www.bhg.com/decorating/lessons/basics/how-to-arrange-furniture/

By Angelina (Feb 15, 2024) | How To Clean Mold Off A Leather Couch | bondcleaningincanberra. Retrieved 22th Jan 2024, from

https://www.bondcleaningincanberra.com.au/how-to-clean-mold-off-a-leather-couch/